
Chore Charts

an organizational tool





Chore Charts

Make chore time fun! These simple charts use a clothespin system to keep track of daily chores and conveniently hang on bedroom doors. No more lost charts! Have your child choose the chore chart with his favorite *All About Reading* hero or let him design his own chart with our blank template!

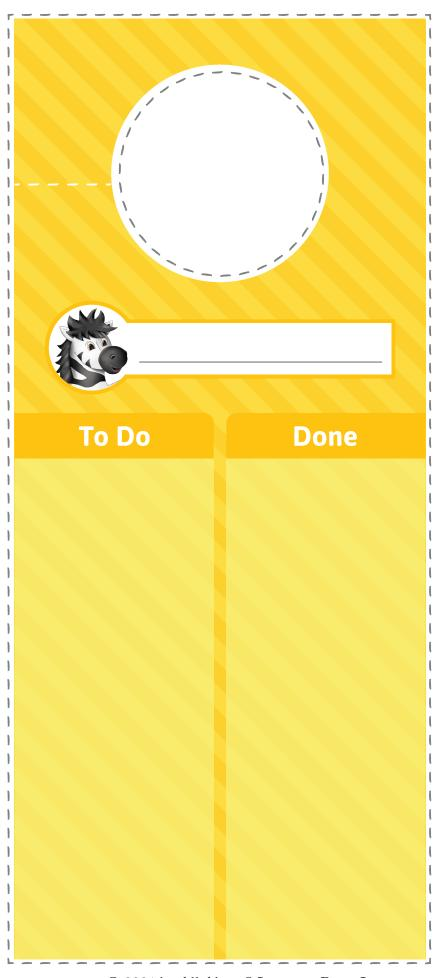


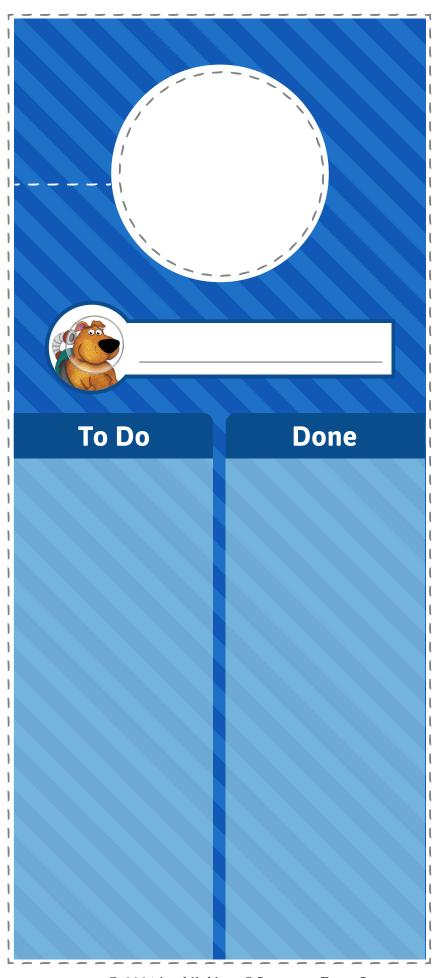
Assembly Instructions

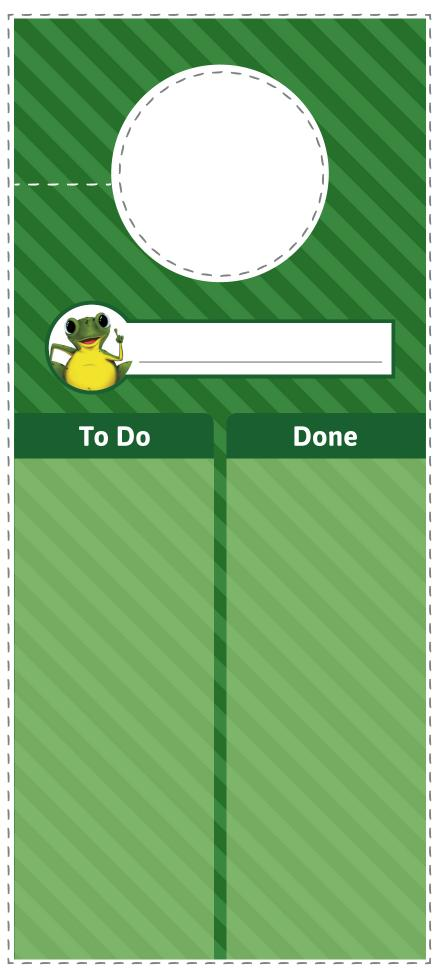
- 1. Using heavy cardstock, print your child's favorite chore chart and decorate the blank template on page 8.
- 2. Cut out the chore chart along the dotted lines.
- 3. Add your child's name to the blank space at the top of the chore chart.
- 4. Laminate your chore chart for extra sturdiness.
- 5. Write each chore name on both sides of a wooden clothespin. Place the clothespins on the left side of the door hanger.
- 6. When a child finishes a chore, instruct him to place the clothespin on the "done" side.

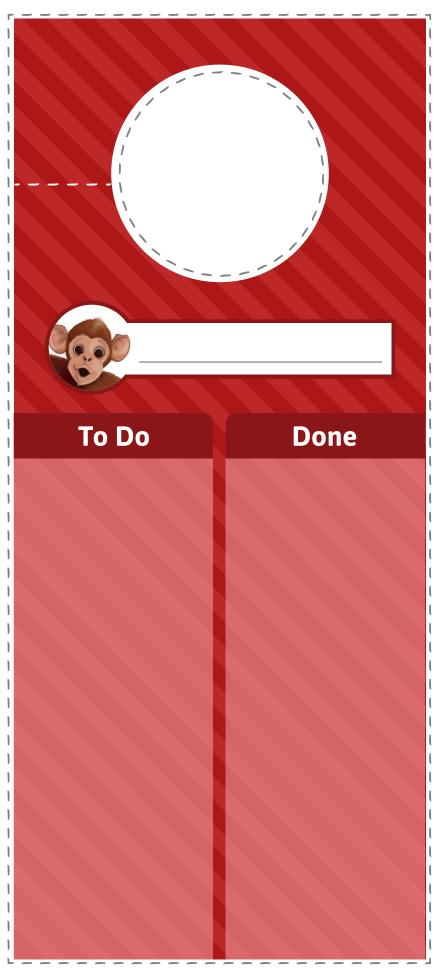
Table of Contents

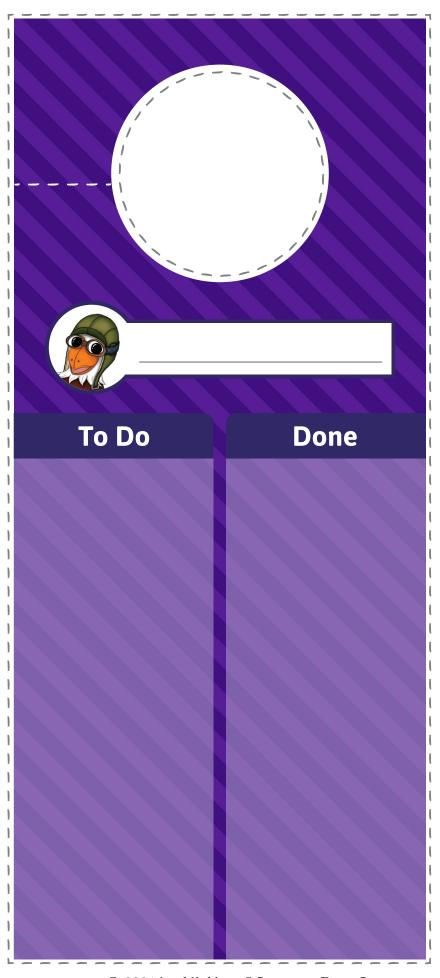
Ziggy Chore Chart	. 3
All About Reading Level 1 - Rocket Chore Chart	. 4
All About Reading Level 2 - Herman Chore Chart	. 5
All About Reading Level 3 - Melinda Chore Chart	. 6
All About Reading Level 4 - Dusty Chore Chart	. 7
Blank Template	.8

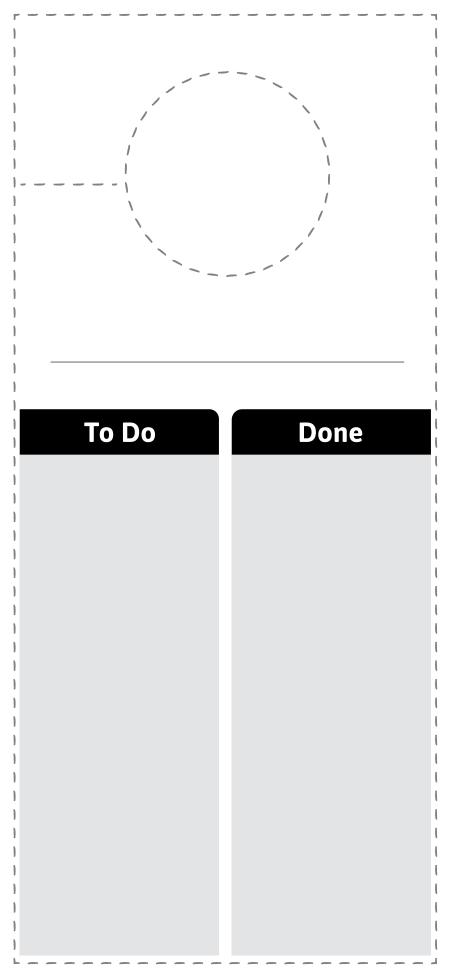












We take the struggle out of Reading and Spelling

All About® Reading is a fun and engaging program that starts with essential pre-reading skills and continues on to teach all five key components of reading.

All About® Spelling teaches the phonics, rules, and spelling strategies your student needs to become a proficient speller for life.

- Multisensory, Orton-Gillingham approach
- Lightly scripted, "open and go" lesson plans
- Mastery-based with no gaps
- Suitable for all ages and learning styles
- 100% guarantee and lifetime support









Visit us at www.AllAboutLearningPress.com for info on our complete reading and spelling programs.