
Hatch the Turtles

a sample from All About® Reading Level 3






Hatch the Turtles

a sample from All About® Reading Level 3

What's cuter than a baby turtle? These adorable reptiles are ready to help your child practice reading words with phonogram TCH. Just print out this activity to get started!

Instructions

- 1. Print pages 3-4 and 5-6 back to back. If you prefer, you can glue or tape the playing cards together.
- 2. Cut out the cards and place them in a pile with the words facing up.
- 3. Have your student hatch the baby turtles by choosing a "turtle egg" card and reading the word aloud.
- 4. If he reads the word correctly, he can turn the card over to reveal a newly hatched turtle. If he reads the word incorrectly, return the egg to the bottom of the pile for another try.
- 5. Continue reading the cards until all the turtles have hatched.
- 6. Customize page 5 with the words of your choice and repeat the activity.
























Did you enjoy this activity? Then you'll love All About® Reading!

All About Reading is a fun and engaging program that starts with essential pre-reading skills and continues on to teach all five key components of reading. It contains everything your student needs to become a fluent reader for life!

- Multisensory Orton-Gillingham approach
- Lightly scripted "open and go" lesson plans
- Mastery-based with no gaps
- Suitable for all ages and learning styles
- 100% guarantee and lifetime support



To learn more about *All About® Reading,* please visit www.AllAboutReading.com or call us at 715-477-1976.