
Feed the Anteater

a sample from All About® Reading Level 2



Feed the Anteater


a sample from All About® Reading Level 2

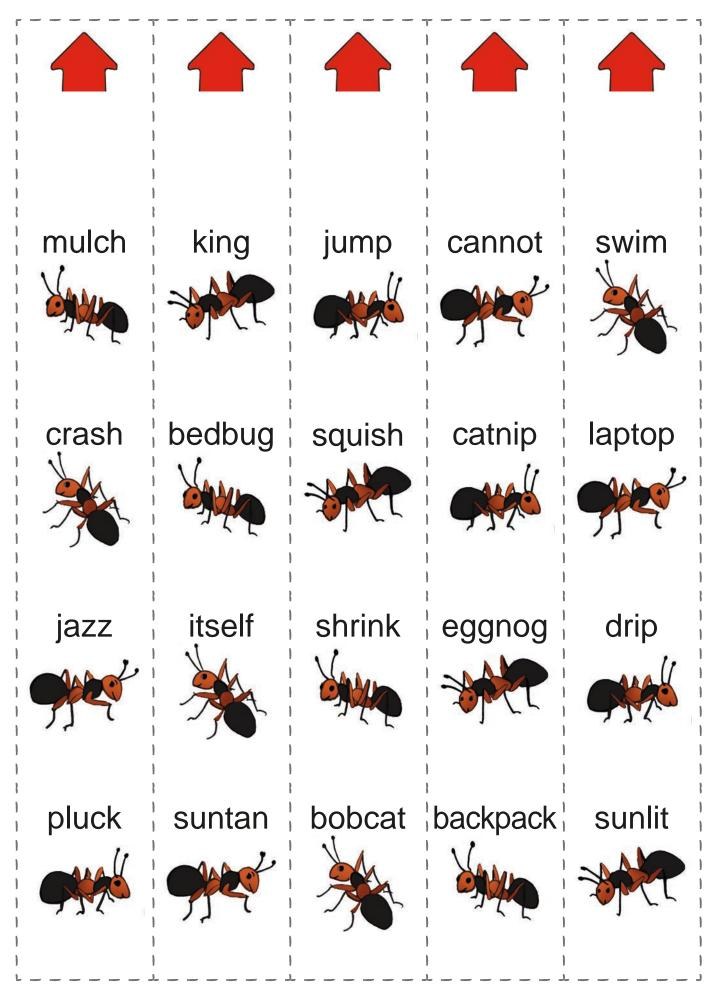
This anteater is hungry! In this activity, your child will feed the anteater while reviewing words from *All About Reading* Level 2.


Instructions

- 1. Cut two slits on the anteater as indicated by the dotted lines. Cut apart the word strips on the dotted lines.
- 2. Take one of the word strips and weave it through the slits as indicated by the arrow. (The words will appear on the front of the anteater activity.) Pull the slip up from the back, so one word is revealed at a time. Have your student read the word aloud, then pull up the slip to reveal the next word. You can also make longer word strips by taping several of them together.
- 3. Continue until the anteater has "eaten" all the ants on the word strips.
- 4. Customize page 6 with the words of your choice and repeat the activity.











Did you enjoy this activity? Then you'll love All About® Reading!

All About Reading is a fun and engaging program that starts with essential pre-reading skills and continues on to teach all five key components of reading. It contains everything your student needs to become a fluent reader for life!

- Multisensory Orton-Gillingham approach
- Lightly scripted "open and go" lesson plans
- Mastery-based with no gaps
- Suitable for all ages and learning styles
- 100% guarantee and lifetime support



To learn more about *All About® Reading,* please visit www.AllAboutReading.com or call us at 715-477-1976.