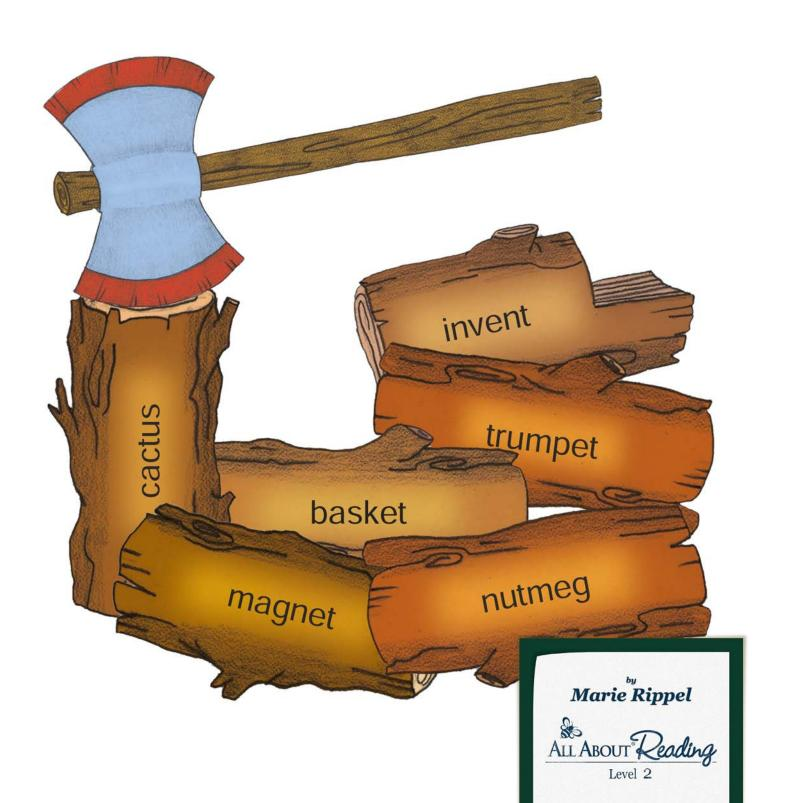
Be a Lumberjack

a sample from All About® Reading Level 2



Be a Lumberjack

a sample from All About® Reading Level 2

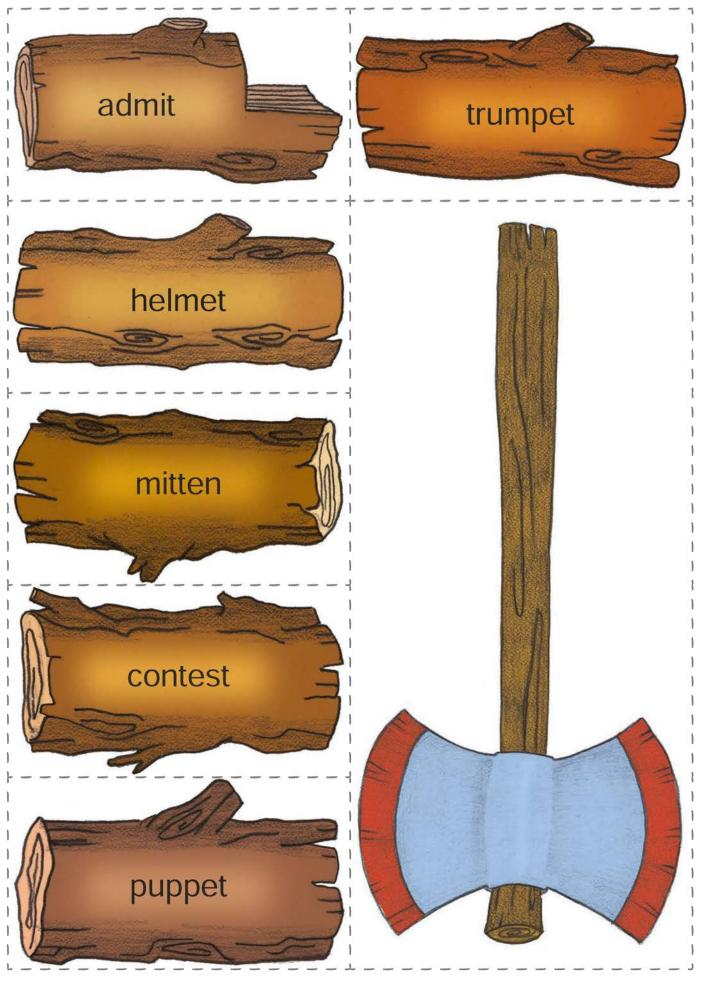
Timber! Get ready for some log-splitting fun with this lumberjack-inspired activity! As your child "chops" each log, he'll also be learning how to divide words using the Two Consonant Tiles syllable division rule.

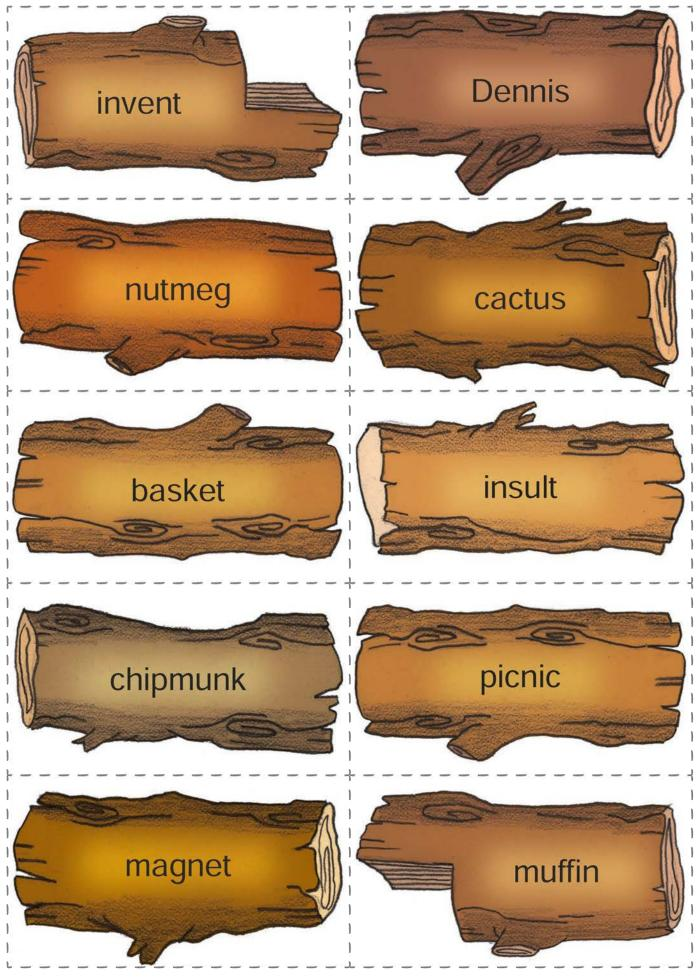
Instructions

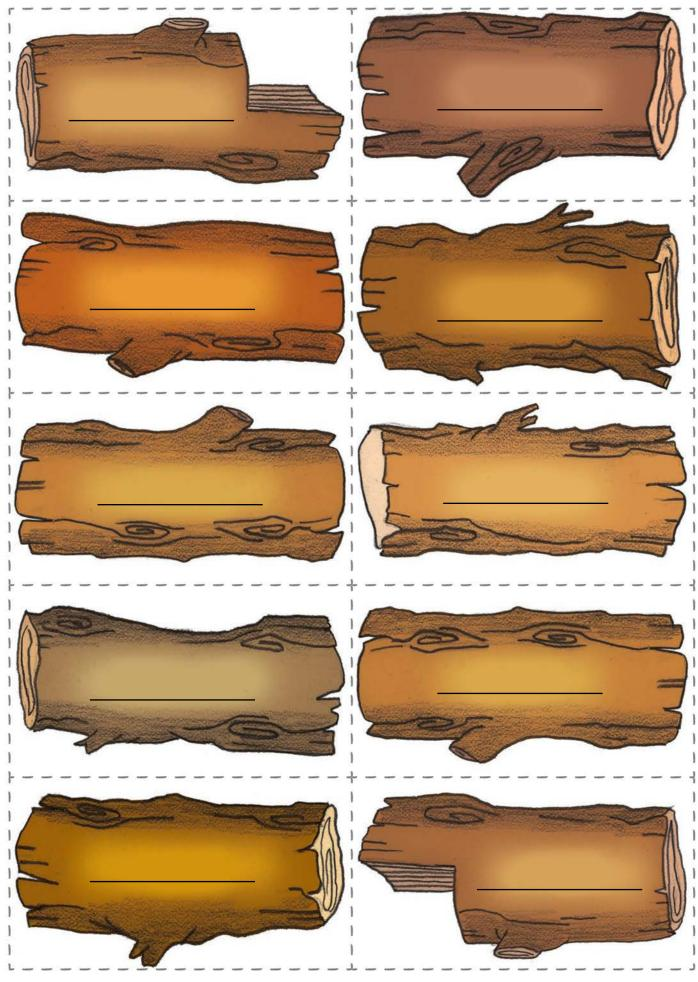
- 1. Print and cut out the cards on pages 3-5.
- 2. Have your student pretend to chop each multisyllable word with the ax, dividing the word on the log between the two consonants.
- 3. The student should read each portion of the word separately, and then read the entire word.
- 4. Customize page 5 with the words of your choice and repeat the activity.

Answer Key

ad / mit	trum / pet
hel / met	mit / ten
con / test	pup / pet
in / vent	Den / nis
nut / meg	cac / tus
bas / ket	in / sult
chip / munk	pic / nic
mag / net	muf / fin







 $\ @\ 2018,2015$ by All About $\ ^{\ }$ Learning Press, Inc.

All About® Reading Level 2 - Be a Lumberjack



Did you enjoy this activity? Then you'll love All About® Reading!

All About Reading is a fun and engaging program that starts with essential pre-reading skills and continues on to teach all five key components of reading. It contains everything your student needs to become a fluent reader for life!

- Multisensory Orton-Gillingham approach
- Lightly scripted "open and go" lesson plans
- Mastery-based with no gaps
- Suitable for all ages and learning styles
- 100% guarantee and lifetime support



To learn more about *All About® Reading,* please visit www.AllAboutReading.com or call us at 715-477-1976.