## Word Flippers

a sample from All About® Reading Level 4





# Word Flippers

### a sample from All About® Reading Level 4

Word Flippers are a great tool for practicing concepts taught in the *All About Reading* lessons, and more than seventy-five Word Flippers are included in the program. The Word Flippers in this activity provide practice with words with two suffixes.

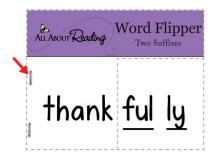
#### **Instructions**

1. Each page will create one flipper. There are three Word Flippers in this activity.




- 2. Cut apart the pages on the dotted lines.
- 3. For each Word Flipper, put the larger piece of paper on the bottom. Stack the smaller pieces on top, on the left side.

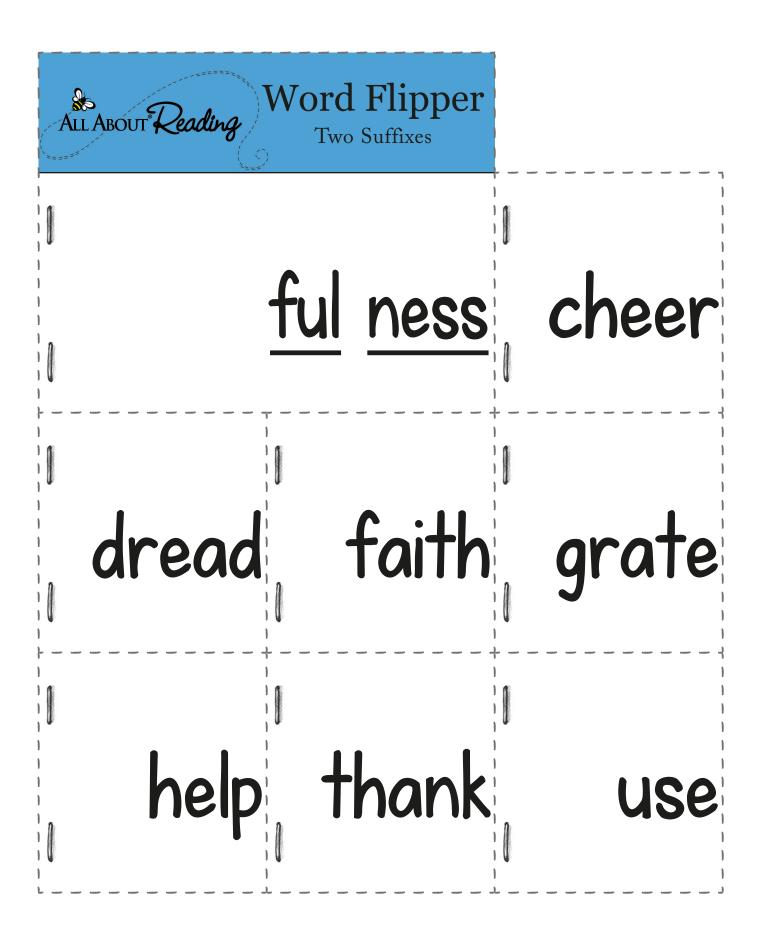





- 4. Staple the Word Flipper along the left side, as indicated.
- 5. Have your student turn the pages and read the words that are formed.











### Did you enjoy this activity? Then you'll love All About® Reading!

All About Reading is a fun and engaging program that starts with essential pre-reading skills and continues on to teach all five key components of reading. It contains everything your student needs to become a fluent reader for life!

- Multisensory Orton-Gillingham approach
- Lightly scripted "open and go" lesson plans
- Mastery-based with no gaps
- Suitable for all ages and learning styles
- 100% guarantee and lifetime support



To learn more about *All About® Reading,* please visit www.AllAboutReading.com or call us at 715-477-1976.